Teen Drivers The Risks and How to Stay Safe

A Look at the Numbers

Car crashes are the **#1** cause of death for 14-18 year olds.





DUE TO CAR ACCIDENTS in 2010 * Approx. 2,700 teens were killed

* 282,000 teens were admitted to the ER

In the **first month** of holding a driver's license, there is an even higher risk of getting into a car accident.

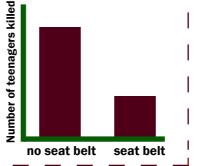
In 2011, 1/5 of teen drivers killed in car crashes did not have a valid driver's license.



Almost **2X** as many male teenage drivers and passengers died as female teenage drivers and passengers.



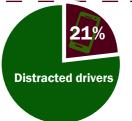
HALF of the teens (passengers and drivers) killed were not wearing seat belts.



Per mile driven, teen drivers are 3x more likely to be in a fatal car accident than drivers aged 20 and up.



 ${f L1\%}$ of drivers under the age of 20 involved in fatal car



crashes were distracted drivers.

Of those teens, 21% were distracted by their cell phone.

35%

of teens involved in fatal crashes were Speeding.

Teen drivers are more likely to:



Leave less space between cars



Speed



Refrain from using seatbelts

In 2011, **over 2,000** teen drivers were involved in car crashes in which someone died.

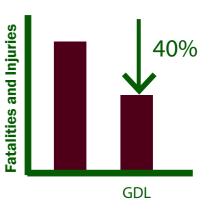
Safe Teen Driving: Cause for Hope

From 2007-2011, the number of teen drivers killed fell by 44%.



GDL (Graduated Learner) programs correlate with reductions of up to 40% in fatalities and injuries

Feenage driver deaths



Graduated Driver Licensing gradually phase in teen drivers, with restrictions LEARNER LERNER DRIVER No younger than 16 For 6 months 🖌 30-50 of parental supervision **INTERMEDIATE STAGE** DRIVER 🗹 Until 18 Yo nighttime driving- starting at 9 or 10 pm 🗹 No teen passengers **ALWAYS** SAFETY **FIRST** 🗹 Ban on all cellphone use Active parents- supervision to ensure safe habits, and good role modeling

Sources: distraction.gov cdc.gov nhtsa.gov ghsa.gov



THE **ROTHENBERG** LAW FIRM LLP A Proud History of S<u>uccess</u>

